cnpinyin.com (smart PinYin Teacher) User Instruction Guide

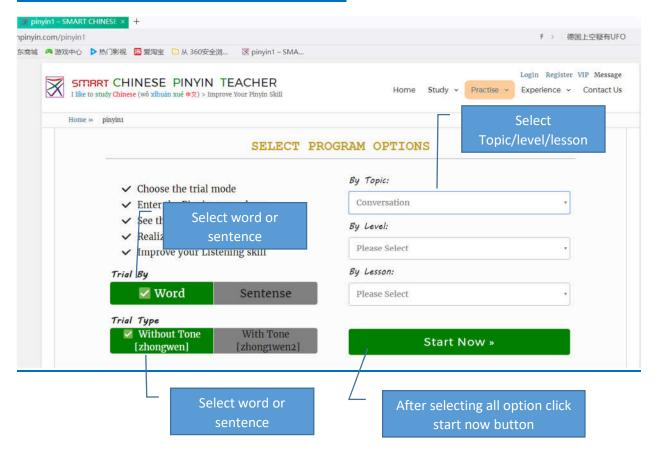
Step 1: Type cnpinyin.com in your browser >



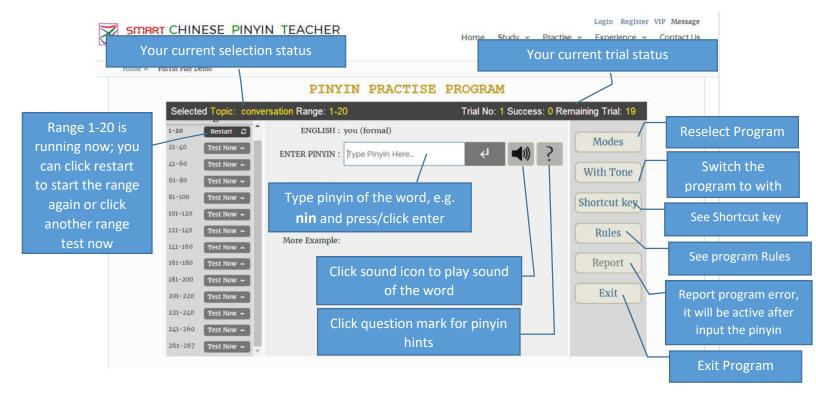
Step 2: Select products >



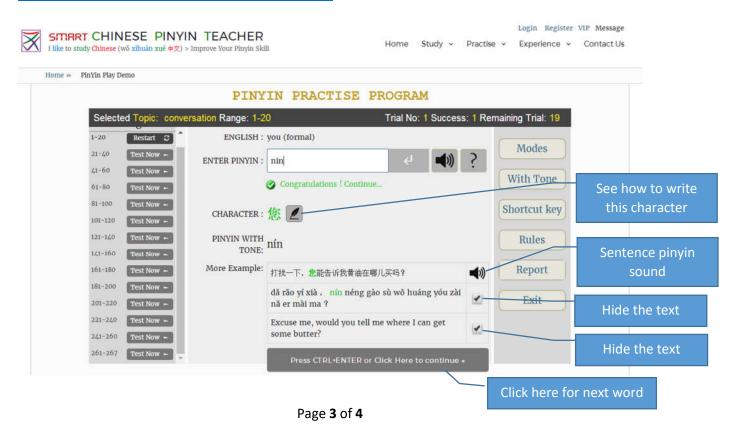
Step 3: Select program options>



Step 4: Type the PinYin for English word >



Step 5: after successful input >



Step 6: See the character stroke >



This user guide is only for pinyin test program. There is some other programs such as:

Our Products



Others products functions may vary based on the requirement but most settings are similar.

Wish you have enjoyful learning using our online software.

Md. Altab Hossin 罗祖

CEO & Founder of cnpinyin.com wechat: rajuchina mail: yxhraju@163.com